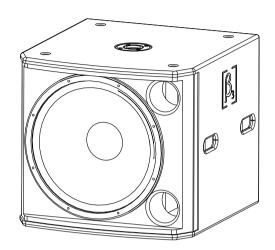


MU18B

18" subwoofer

Feature

- Single 18" phase inverted subwoofer.
- Sensitivity is 97dB, Max. SPL is 124dB.
- Rated power is 500W, peak power is 2000W.
- Powder coated grille can be used outdoors for 5 years.
 The foam backside of the grille can prevent therain.
- The new paint materials and advanced painting technology make the surface very rigid.



Description

B3® MU18B is a subwoofer adoping new structure and new painting technology in MUfamily. It integrates a 18" /8ohm woofer with 100mm voice coil. The rated power is 500W, peak power is 2000W. Symmetrical magnet circuit design reduce the impar HD effectively and enhance the LF sound quality.

Cabinet is made of 18mm birch plywood with advanced environmental protection Polyurethane-based painting which is very rigid. The cabinet strength reach to 4500N. Q235 grille is coated by powder to provide strong ultra-Weatherability, can be used outdoors for 5 years. The backside foam of grille can prevent the rain.

The special feet in the bottom can assure the stable working.

MU18B is mainly designed for the applications in conference room, multifunctional hall, small auditorium, church, living performance.


Application

- Church
- Conference Room
- Multifunctional Hall
- Medium And Small Auditorium
- Medium And Small Living Performance



Two NL4connectors are available for amplifier connections. Paralelled connector is very convenient for another speaker

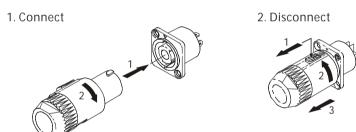
Terminal Plate



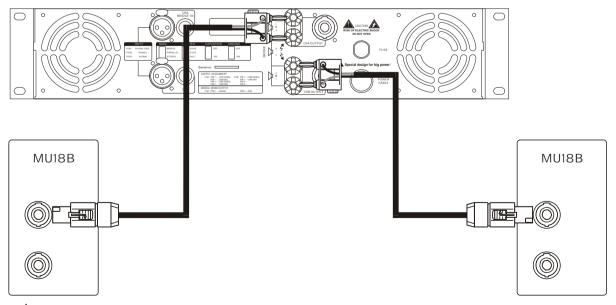




NL4 Connection



System Connection Reference





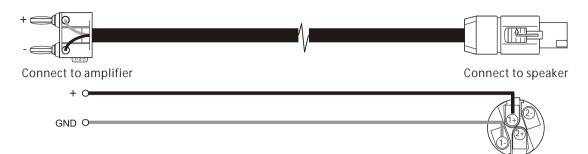
A Attention: The impedance of connected speaker must match the impedance of amplifier output.

Attention: Make sure the polarity of speaker and amplifier correctly.



Speaker Wiring

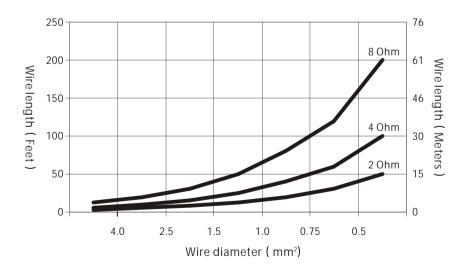
1. Banana plugsto NL4



2. NL4 to NL4



3. Consumption curve of connection cable (Only for reference, the result is different if adopting the different cables)



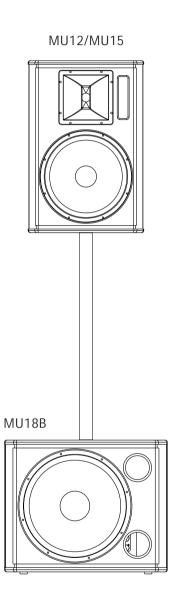


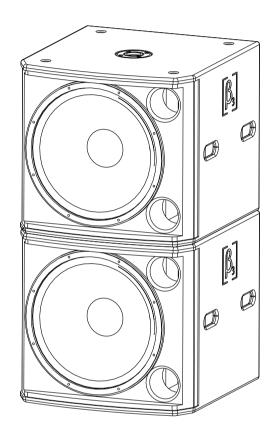
Mounting Accessories

The support flange in the top of MU18B is for the pole mounting application with MU12/MU15.

Installation Reference

1. Stack





Warning: Make sure the mounting accessories safety factor not less than 5:1 or meet the local standard during installation.



Specification

System:	Passive low-frequency speaker
Woofer:	1×18" Woofer
Frequency response(-3dB):	40Hz-300Hz
Frequency response(-10dB):	35Hz-600Hz
Sensitivity(1W@1m) ² :	97dB
Max.SPL(1m) ³ :	124dB/130dB(PEAK)
Power:	500W (RMS) ⁴ 1000W (MUSIC) 2000W (PEAK)
Rated impedance:	8 Oohms
Cabinet:	18mm birch plywood
Mounting accessories:	Fixed supporting base
Handle:	4×wooden handles
Painting:	Cabinet coated by Polyurethane paint; grille is powder coated
Connector:	$NL4 \times 2$
Cabinet dimension: (W×D×H)	600×640×550mm (23.6×25.2×21.7in)
Package dimension: (W×D×H)	750×710×670mm (29.5×28.0×26.4in)
N.W.(pc):	38kg(83.6lb)
	44kg(96.8lb)
Optional mounting accessories:	Speaker stand

Speaker Testing Method

1. Frequency response

Use Pink noise to test the speaker in the anechoic room, adjust the level to make the speaker work at its rated impedance and the power output is 1W, then test the frequency response 1m away from the speaker.

2. Sensitivity

Use full range Pink noise which was modified by EQ curve to test the speaker in the anechoic room, enlarge the signal to make the speaker work at its rated impedance and the power output is 1W, then test the sensitivity 1m away from the speaker.

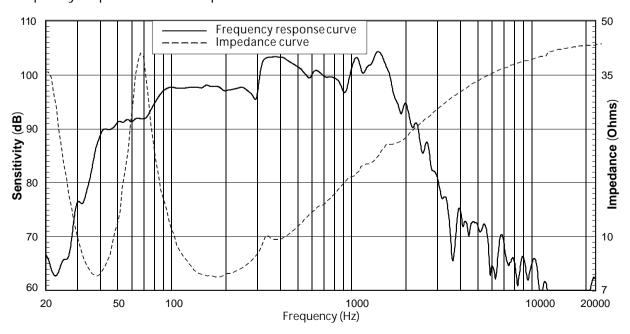
3. MAX.SPL

Use full range Pink noise which was modified by EQ curve to test the speaker in the anechoic room, enlarge the signal to make the speaker work at its instant power output level, then test the SPL 1m away from the speaker.

4. Rated Power

Use the pink noise according to IEC#268-5 to test the speaker, enlarge the signal for continuous 100hours, the rated Power is the power when the speaker will not incur hot damage or mechanics damage.

Frequency response curve & Impedance curve





2D Dimension

